Year 10 Home Learning 'MEMENTO' - Yr10 Coursework Independent Artist Research Project

memento /mɪˈmɛntəʊ/ noun

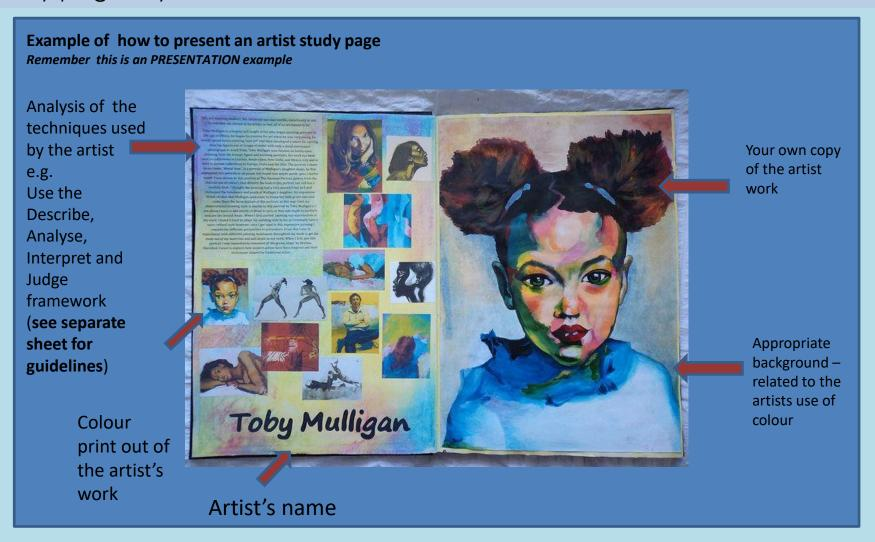
1.an object kept as a reminder of a person or event.



- You will notice that it is the same home learning project from term 1.
- •This is because we will develop the theme of '**time capsule**' into your Yr10 coursework 'Memento'.
- This term, please select a different artwork to copy and analyse.
- For those of you who did the term 1 homework, please present it in your GCSE sketchbook. For those of you who did not do the homework last term, it is important that you meet deadlines especially now that you are working on your GCSE sketchbook.
- The home learning project must be presented in your GCSE sketchbook.
- You will have a couple of weeks to complete the project.
- You need to complete all the tasks.

# Artist study page


**Task 1 and task 2** – Please use this example to help the presentation of the artist study page in your book.



### Task 1:

- a) Chose **one** of the artworks pictured on this slide and the next
- b) Create a copy of your chosen artwork





Vanitas Still Life
Pieter Claesz
1625
Oil paint on canvas



Still Life with Apples
Paul Cézanne
1893–1894
Oil paint on canvas






Bowl of Fruit, Violin and Bottle
<a href="Pablo Picasso">Pablo Picasso</a>
1914

Blue Still Life (Nature morte bleue) Henri Matisse 1907



Queen Audrey Flack 1975-76 Oil paint on canvas



Still Life with Red Wine Roy Lichtenstein
1972/1972

### Task 2:

Write an analysis of your chosen artwork.
Use the Describe, Analyse, Interpret and Judge framework.

You will have done something like this in class

#### Describe

When you describe an artwork, identify things in the work that you can see, name, and describe. Think of it as if you were trying to describe the work to a blind person

## Analyse

When you analyze an artwork you will tell how the subject matter and elements of the work have been organized. To do this, think of the elements of art — line, shape, form, and colour.



### Interpret

Use the information from your description and analysis (and secondary sources like the internet) to help identify the meaning of the artwork

### Judge

What is your conclusion? How well does it 'work'? How does the work awaken your imagination or help you feel a part of the work?

# **CRITICAL ANALYSIS OF AN ARTWORK**

I. DESCRIBE (What do I see?)	2. ANALYSE (How is the work organised?)
•landscape, portrait, people, still, animals, religious, historic •foreground / background •time of day, season •place or setting / inside or outside •abstract / realistic •horizontal / vertical •old vs. modern/historic vs. contemporary •action - what is going on? •story?  Contextual Examination •When and where was the Art done? •What did the artist said about this piece of work? What did other critiques or artists say about it? •Was there anything happening in the artists life or in the society or the greater world around them that may have influenced their work?	•line: strong, dominant, thin, directional, broken, outline, structural, curved •colour and value: warm, cool, light, dark, solid, transparent, bright, dull, monochromatic, realistic or abstract •texture: smooth, rough, coarse, soft •space: perspective, foreground, middle ground, background, point of view •form: 2D vs 3D form on flat surface, sculptural form •contrast, emphasis, rhythm, pattern, movement, balance, unity, repetition •How do the elements and principles of design work together? •How does the artist use the elements / principles to get your attention? •composition

#### 3. INTERPRET 4. JUDGE (What do I think about the artwork?) (What is happening?) The artwork is about... The best part of the work is... The strengths of the work are... It makes me think about... The weaknesses of the work are... The artist is saying... Mood and feeling: calm, violent, sad, joyful, angry, The artist communicates ideas by... hopeful, scared etc I learned... The artists wants you to see... like because... The artist wants you to think about... I dislike because... ·I would(n't) choose to hang this work in my room The artwork reminds me of... I want to know... because... Other people should study this work because... If I could ask the artist a question, I would ask... This work has survived the test of time because... symbols metaphors Why do different people see and understand artwork differently? meaning •context

Have your perceptions/feelings about this work changed since you started critiquing it? If so, how?

Does the work exhibit a high degree of technical, compositional and/or conceptual skill?

Do you think this is an effective piece of work? Why/why not and what criteria do you base your answer on? (your answer could involve, skills, processes, expressive power, beauty and other qualities found in the work.)

Finally, the important part -

work

relationships between all the individual parts of t

•What do you think the artwork means?

How will your own artwork be influenced by the artwork? (techniques, themes etc.)

You can use the DAIJ writing template with the sentence starter attached on Satchel One

# Task 3:

# 5-10 photographs of personal items



### Think about -

The angle of the photo (should be straight on not a distorted angle as this will make your drawing look distorted)

The placement of objects – Try levels, one object placed at an angle, cropped

### Task 4:

Create your own version of your chosen artwork.



For your **own version**, you could create a still life of your personal items.

Think about the -

The composition (the layout)
The placement of objects
The use of layers (top objects at the back and smaller objects in the foreground)
The viewpoint

### **Complete your METS**

Medium - ?

Element -?

Technique -?

Summary -?

# Challenge tasks – independent research skills:



- •You could chose two artworks to compare and contrast.
- •You could do additional research about the artist and find some more examples of their work.
- •Could you find an article and youtube video about the artist? How could this help your analysis of the artwork?
- •Could you experiment with the same materials that the artist uses? How could be inspired by their techniques?
- •You could find an **additional** artwork that **you** would like to study. You could use the following websites to find artists/artwork:

https://artuk.org/

https://www.saatchiart.com

https://www.tate.org.uk/